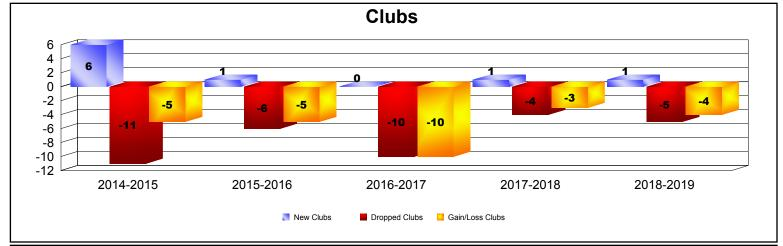
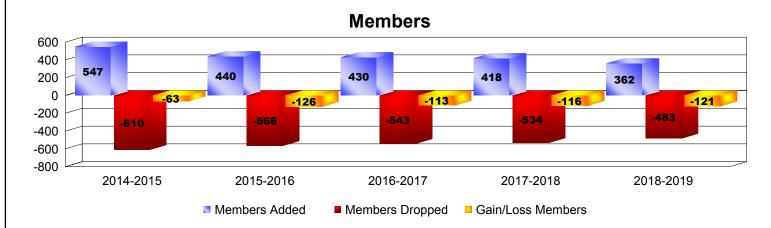
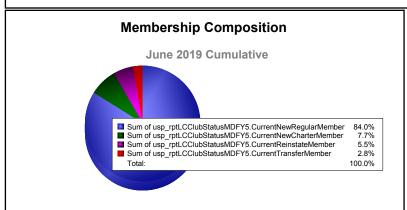
Multiple District 7

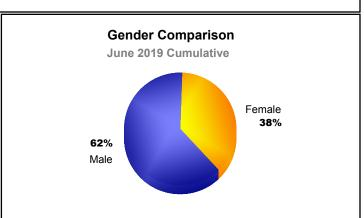
As of June 2019 Cumulative

Year	New Clubs	Dropped Clubs	Gain/ Loss Clubs	New Members	Charter Members	Reinstate Members	Transfer Members	Total Member Added	Total Members Dropped	Gain/ Loss Members
2014-2015	6	-11	-5	339	155	16	37	547	-610	-63
2015-2016	1	-6	-5	371	29	21	19	440	-566	-126
2016-2017	0	-10	-10	382	1	20	27	430	-543	-113
2017-2018	1	-4	-3	347	26	16	29	418	-534	-116
2018-2019	1	-5	-4	304	28	20	10	362	-483	-121
Average	2	-7	-5	349	48	19	24	439	-547	-108









MBR0065 Page 1 of 1 10/3/2019 3:02:52PM